



Presentation Outline

- Clean Air Carolina
- Ground Level Ozone Update
- Particulate Matter Update
- Fracking & Air Quality
- Latest Research on Asthma & Air Quality
- Medical Advocates for Healthy Air
- Q & A



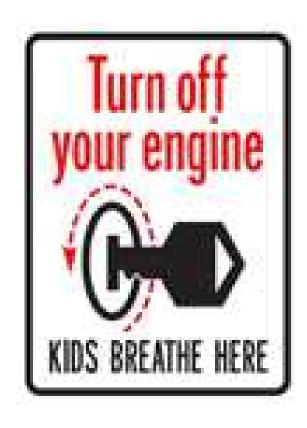
Our mission is to ensure cleaner air quality for all of us by:

- educating the community about how air quality affects our health
- advocating for stronger clean air policies, and
- partnering with other groups committed to cleaner air and sustainable practices



Clear the Air for Kids!







Air Quality Flags

Anti-idling Education

Ozone Gardens

NC Clean Diesel Program

- Promotes "Clean Construction Policies" to Hospitals and Universities
- Clean Construction prioritizes new, low-emission equipment and anti-idling policies





Medical Advocates for Healthy Air



Creating a Healthy and Knowledgeable Community



Presentation Outline

- Clean Air Carolina
- Ground Level Ozone Update
- Particulate Matter Update
- Fracking & Air Quality
- Latest Research on Asthma & Air Quality
- Medical Advocates for Healthy Air
- Q & A

Medicaladvocatesforhealthyair.org

Medical Advocates for Healthy Air

About Us

Priority Issues

Pollution & Health

Clean Air Institute

Action

News











Medical Advocates Tell NC: Stop the Rush to Frack

April 29, 2013 Filled under Fracking, HIA

E F P TOUS



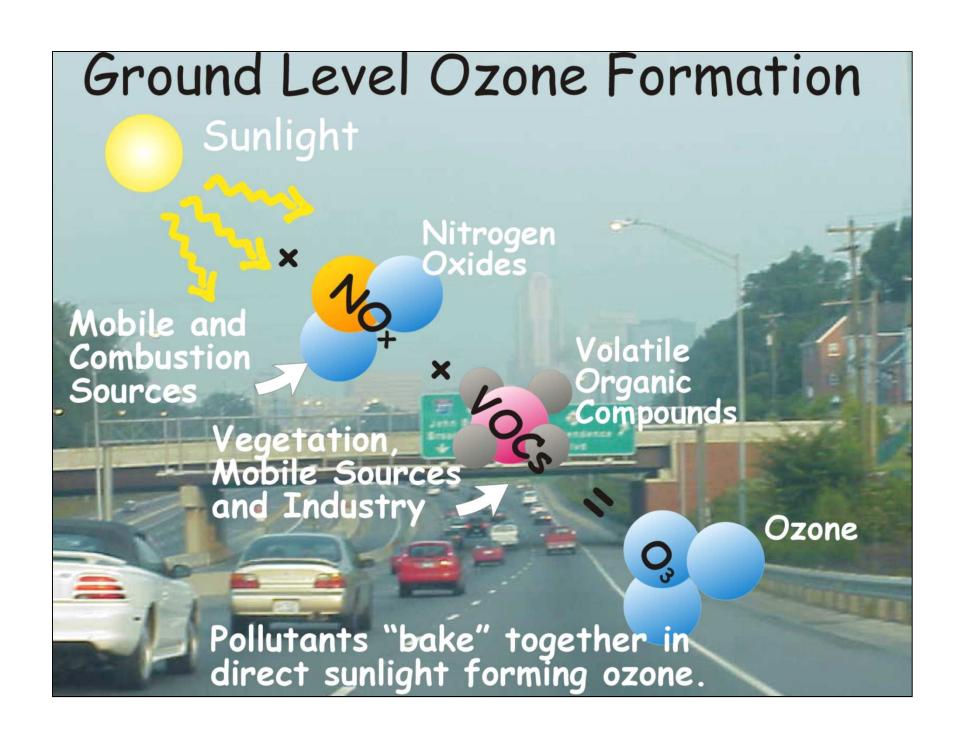
We need your voice!

MAHA is calling on major financers of the US coal industry to re-direct their investments to clean, renewable energy sources. Please review our letter, to be tailored to the top five coal-investing institutions, and let us know by May 7, 2013 if you want to add your name to these letters.

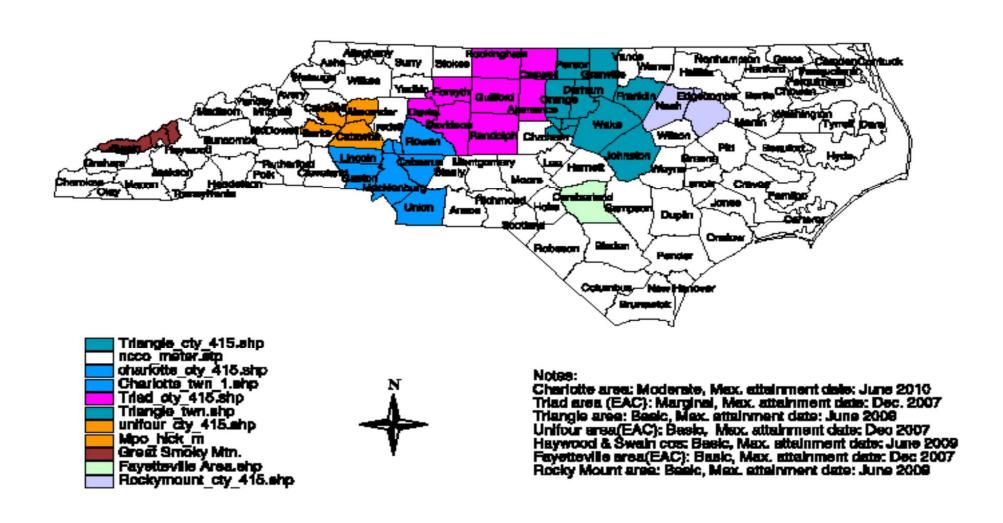
Take Action >>

Join MAHA Today!

Medical Advocates for Healthy Air (MAHA) along with other health and environmental professionals



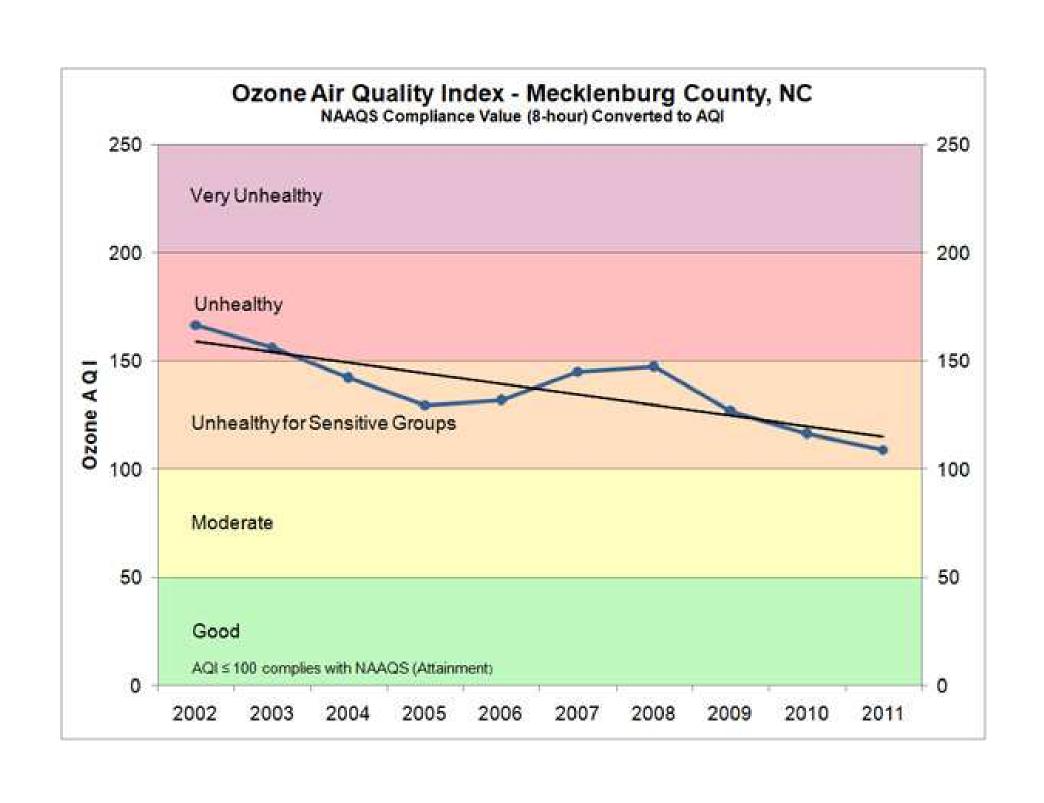
EPA's Boundary Designations for 8-Hour Ozone Standards for North Carolina (4/15/04)



ALA State of the Air 2013

- Charlotte-Gastonia-Rock Hill: 19th smoggiest for ground-level ozone
- Report Card Grade: "F"
- Forsyth and Rowan: "F"
- http://www.stateoftheair.org/20
 13/states/north-carolina/



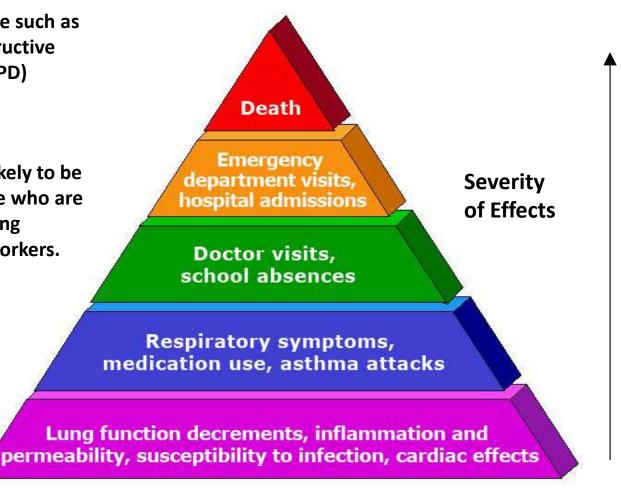


Ozone Health Impacts: "Pyramid of Effects"

At-risk groups include:

 People with lung disease such as asthma or chronic obstructive pulmonary disease (COPD)

- Children
- Older adults
- People who are more likely to be exposed, such as people who are active outdoors, including children and outdoor workers.



Proportion of Population Affected

Ozone and Your Patients' Health

EPA's Training Course for Health Care Providers


- Designed for family practice doctors, pediatricians, nurse practitioners, and asthma educators who counsel patients about asthma, air pollution, or exercise
- Patients and their families may also use this material to learn the science behind ozone's effect on respiration and how to manage their respiratory health using the Air Quality Index
- CME credit is available for the course
- http://www.epa.gov/o3healthtraining/

Presentation Outline

- Clean Air Carolina
- Ground Level Ozone Update
- Particulate Matter Update
- Fracking & Air Quality
- Latest Research on Asthma & Air Quality
- Medical Advocates for Healthy Air
- Q & A

What is Particulate Matter?

Figure 1. Photomicrograph of Fly Ash Particles on an MCF Filter



Source: Courtesy of Air Control Techniques, P.C.

Image from http://www.epa.gov/eogapti1/module3/distribu/distribu.htm

Particulate matter (PM)

describes a wide variety of airborne material. PM pollution consists of materials (including dust, smoke, and soot), that are directly emitted into the air or result from the transformation of gaseous pollutants.

Sources of PM and PM Precursors



Mobile Sources (vehicles) VOCs, NO₂, PM



Area Sources
(drycleaners, gas stations)
VOCs



Stationary Sources (power plants, factories) NO₂, SO₂, PM



Natural Sources (forest fires, volcanoes) PM

Particulate Matter: Size Matters

Size is important to the behavior of PM in the atmosphere and human body and determines the entry and absorption potential for particles in the lungs.

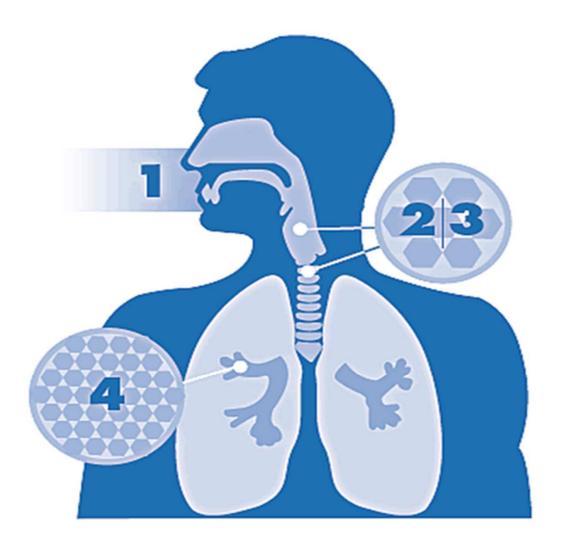
- Particles larger than 10
 µm/m³ are trapped in the
 nose and throat and never
 reach the lungs.
- Therefore, particles 10
 μm/m³ in diameter or less
 are of most concern for their
 effects on human health.



Particulate Matter: Size Matters

- Particles between 5 and 10 μ m/m³ are removed by physical processes in the throat. Particles smaller than 5 μ m reach the bronchial tubes.
- Particles 2.5 μm/m³ in diameter or smaller are breathed into the deepest portions of the lungs and have been known to cross the blood-brain barrier.





- Particulate matter enters our respiratory (lung) system through the nose and throat.
- 2 | 3 The larger particulate matter (PM10) is eliminated through coughing, sneezing and swallowing.
 - PM2.5 can penetrate deep into the lungs. It can travel all the way to the alveoli, causing lung and heart problems, and delivering harmful chemicals to the blood system.

What Adverse Health Effects Have Been Linked to PM?

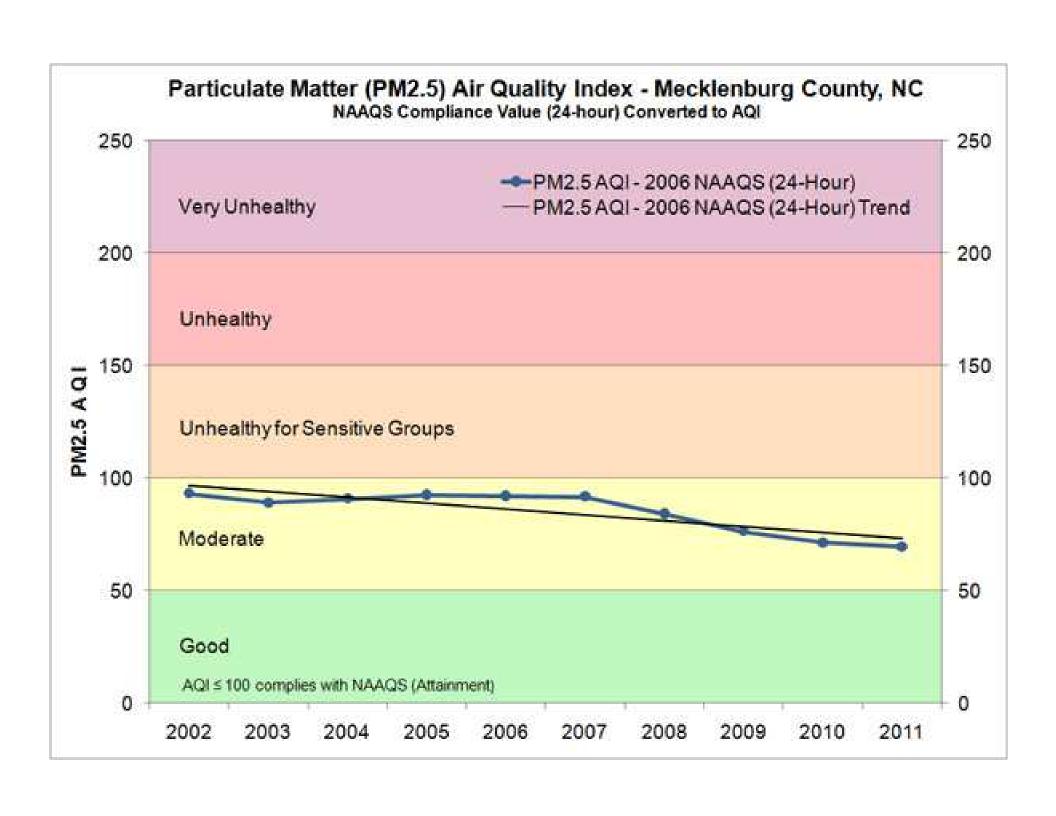
- Pre-term birth
- Low birth weight
- Hospital admissions and ER visits for heart and lung disease
- Respiratory symptoms and medication use in people with chronic lung disease and asthma
- Decreased lung function
- Cerebral stunting
- Lung cancer
- Exacerbation of COPD
- Stroke
- Development of chronic lung disease
- Heart attacks
- Premature death



Particulate Matter Exposure

- Emitted at ground level where people breathe, is inhaled during daily life
- There is <u>no safe level</u> of particulate matter exposure (HEI National Morbidity and Mortality Particulate Matter Study, 2004)
- The Good News: Mortality is reduced when particles
 are reduced (Harvard Six Cities Study, 2006)

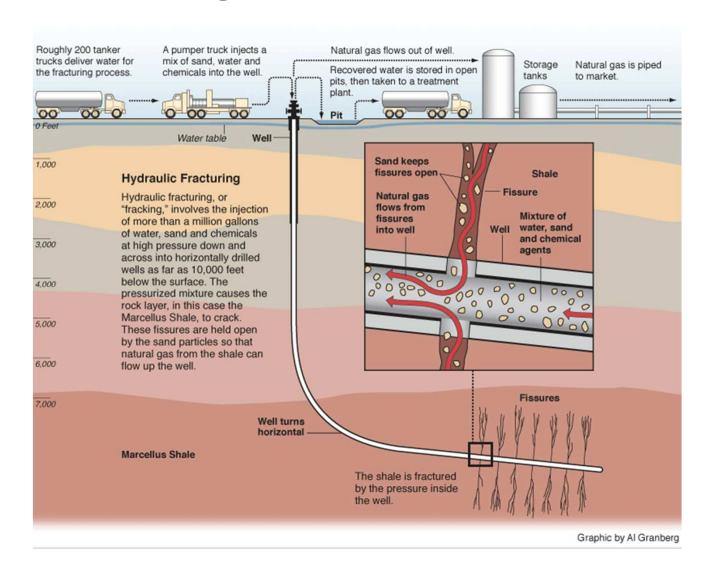




Presentation Outline

- Clean Air Carolina
- Ground Level Ozone Update
- Particulate Matter Update
- Fracking & Air Quality
- Latest Research on Asthma & Air Quality
- Medical Advocates for Healthy Air
- Q & A

Fracking and Air Pollution



What Is Hydraulic Fracturing?

- Millions of gallons of water, sand and chemicals pumped underground to break apart the rock and release natural gas
- Process currently in use worldwide; expanded operations will increase environmental damage both shortand long-term
- Some countries—
 France, Bulgaria—ban practice outright
- NC Governor Perdue vetoed it in NC, state legislators overrode veto in Summer 2012

How Does Fracking Impact Air Quality?

- Fracking effects the total environment, both immediate and long-term.
 - Mining and transport of sand and proppants: One shale (deep) well can use 4 million lbs. of proppant, which must be mined and transported, both of which increase air pollution
 - Use of dozens of toxic chemicals known to be cancerous to humans and wildlife, including benzene, a known contributor to lung cancer. A four million gallon fracturing operation (one well) could use 80 to 330 TONS of chemicals, including VOCs that are off-gassed into environment

How Does Fracking Impact Air Quality?

- Emissions during flow-back stage, release both chemicals and naturally occurring hydrocarbons previously contained by shale, including methane and radon—again, a known lung-cancer contributor
- 25-100% of chemical-laced fluids return to the surface, including radioactive wastes. Much off gassing occurs during transport and treatment. Treatment facilities are overwhelmed by volume of waste, and often not licensed to handle this kind of waste.

Visit <u>www.earthwatch.org</u> for detailed explanations

Presentation Outline

- Clean Air Carolina
- Ground Level Ozone Update
- Particulate Matter Update
- Fracking & Air Quality
- Latest Research on Asthma & Air Quality
- Medical Advocates for Healthy Air
- Q&A

"Early-life cockroach allergen and polycyclic aromatic hydrocarbon exposures predict cockroach sensitization among inner-city children"

Matthew Perzanowski (Columbia University) et al; Journal of Allergy and Clinical Immunology

New York City, 2012


 Prenatal exposure to cockroach allergens increase potential for asthma

Potential for asthma further increased by:

 Exposure to polycyclic aromatic hydrocarbons (diesel emissions)

Gene mutation

 Prenatal and early childhood exposure to PAH and cockroach increase risk



"Childhood Incident Asthma and Traffic-Related Air Pollution at Home and School"

Rob McConnell (University of Southern California) et al; Environmental Health Perspectives

- California; 2010; kindergarteners and first graders
- Relationship established already between traffic and asthma
- Wanted to know if traffic and school related to asthma development
- Traffic-related pollution exposure at school and homes may both contribute to the development of asthma



"South Bronx Environmental Health Policy Study"

George Thurston (New York University School of Medicine) et al; New York University School of Medicine and Environmental Protection Agency

- South Bronx and Brooklyn, NYC;
 2006; various aged schoolchildren
- Overall goal of study: ID ambient air pollution sources and impacts
- Neighborhood sees a LOT of diesel traffic and also has many health issues
 - 1991-1996: rate of asthma hospital admissions for all ages was 2x that of Brooklyn and Manhattan
- Changed from stationary air pollution monitors to mobile ones via students' backpacks to best account for all exposure kids were getting
 - Many schools very close to several major highways so this = concern



"Chronic burden of near-roadway traffic pollution in 10 European cities"

Laura Perez (Swiss Tropical and Public Health Institute) et al; European Respiratory Journal

- Collated results from multiple studies completed over years; released 2013
- Entire "chronic disease progression" can be attributed to air pollution no matter what disease cause was
- Calculated asthma burden caused by traffic pollution and urban air pollution
- Exposure to high traffic = 14% all asthma cases
- Cause asthma and exacerbate existing conditions

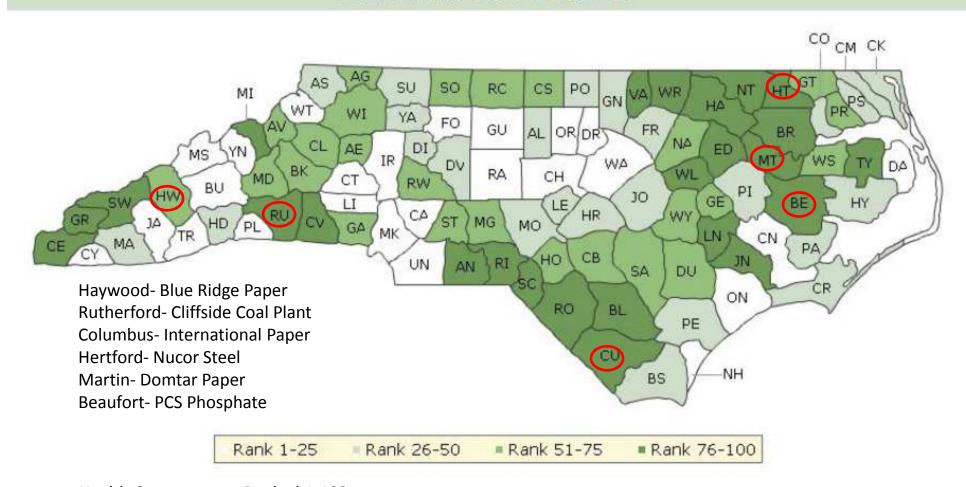


Medical Advocates for Healthy Air



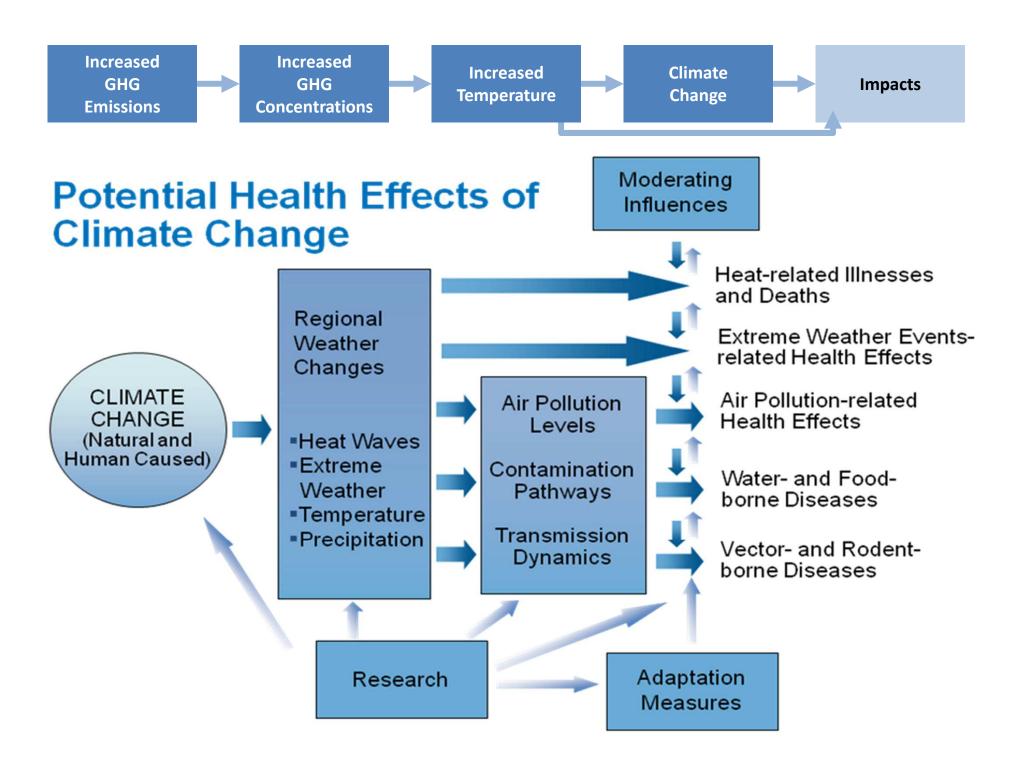
Location of Major Emission Sources

HEALTH OUTCOMES

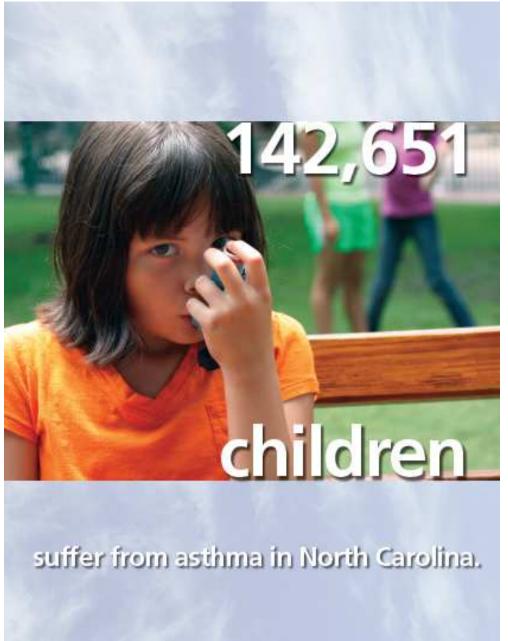


Health Outcomes are Ranked 1-100 Higher Rankings (dark green) = worse health outcomes

http://www.countyhealthrankings.org











June Blotnick

Executive Director Clean Air Carolina 704-307-9528

june@cleanaircarolina.org

Rebecca Cheatham

Manager
Medical Advocates for Healthy Air (MAHA)
rebecca@cleanaircarolina.org

Join Medical Advocates for Healthy Air

(it's free!)

www.cleanaircarolina.org